kindred

Nils Andén, Interim CEO Patrick Kortman, Interim CFO

> Interim Report Q2 2023 | 25 JULY 2023

> > Classified as public

Outline

1. Q2 HIGHLIGHTS

2. BUSINESS OVERVIEW

- Q2 PERFORMANCE
- PRODUCT SEGMENT UPDATE
- REGIONAL UPDATE
- NORTH AMERICA
- NETHERLANDS
- RELAX
- SUSTAINABILITY

3. FINANCIALS

4. SUMMARY



Operational highlights

Strong performance across markets and products segments, including continued solid growth in the Netherlands

Solid growth of active customers of 17 per cent y-o-y

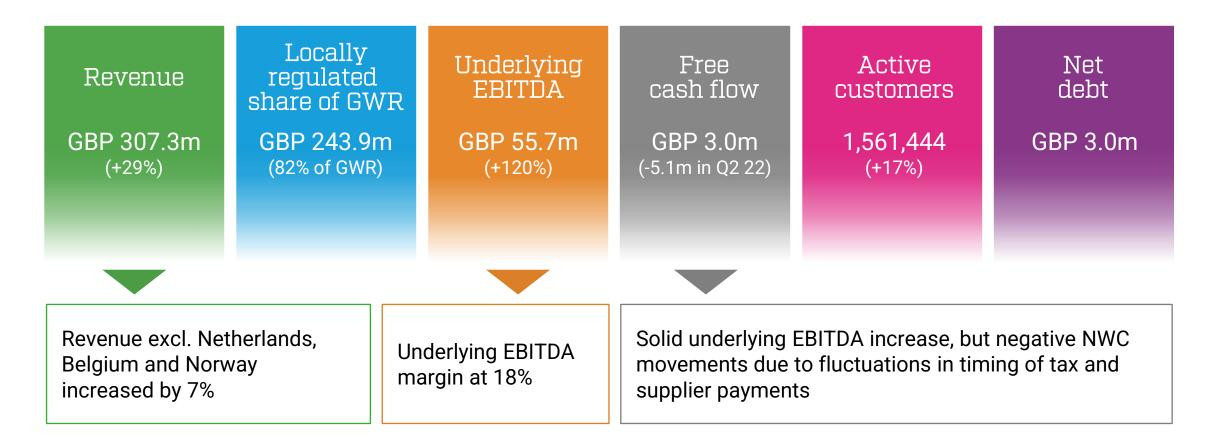
All time high of 82 per cent share of locally regulated Gross winnings revenue

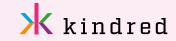
Robust underlying EBITDA improvement, a testament to the scalability of the business as revenues grow

Important steps taken in our "one platform" strategy with the launch of Kindred proprietary platform in New Jersey



A strong product offering combined with focus on cost optimisation actions continues to improve profitability





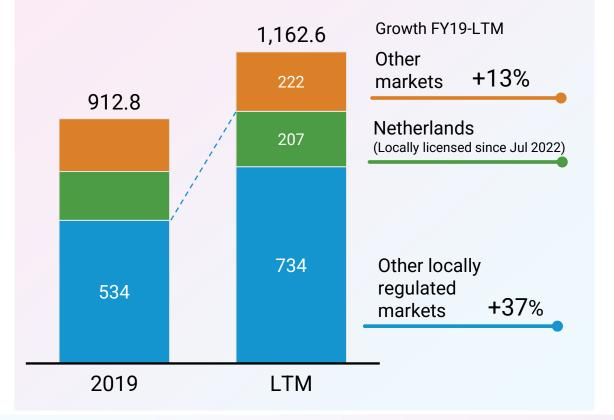
Business overview



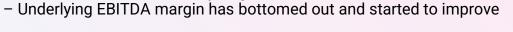
© Kindred Group plc

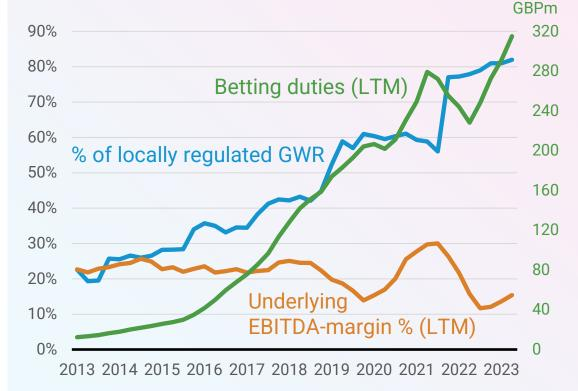
Share of locally regulated GWR at an all-time high of 82% in Q2

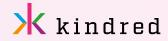
Strong GWR growth in locally regulated markets (GBPm)



Transition towards locally regulated markets continues







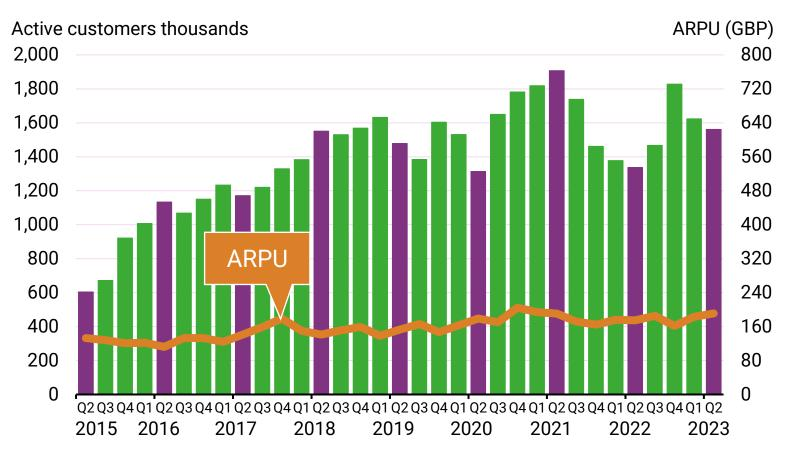
Strong year-on-year growth in actives

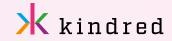
NETHERLANDS A KEY CONTRIBUTOR TO THE GROWTH

Number of active customers amounted to approx. 1.56 million, a 17% increase compared to Q2 2022

Excluding the Netherlands, the number of active customers remained flat vs. Q2 2022

The ARPU increased by approx. 9% vs. Q2 2022





Product segment update

Q2 2023, YEAR-ON-YEAR

Sports betting

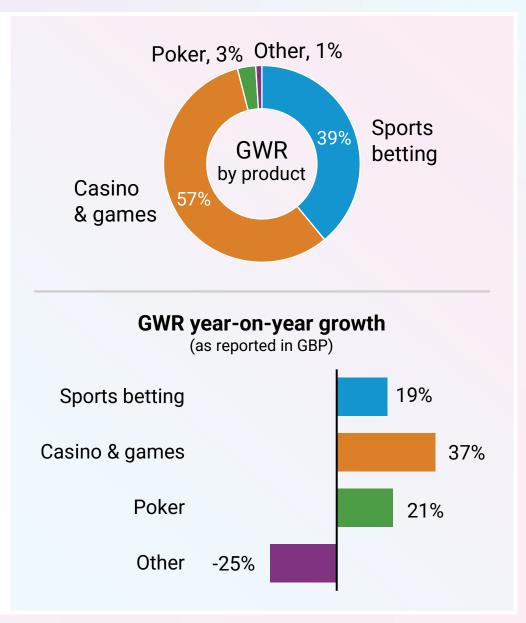
- GWR increased by 19%, with support from above long-term average sports betting margin
- Excluding the Netherlands, GWR declined by 1%, adversely impacted by continued regulatory headwinds in Belgium and Norway
- Kindred's proprietary racing product contributed 4% to total sports betting GWR

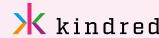
Casino & games

- GWR increased by 37%. When excluding the Netherlands, the increase was 3%
- Focus on a strong and diverse casino product, supported by the release of 18 exclusive slots and 3 new suppliers

Poker and other products

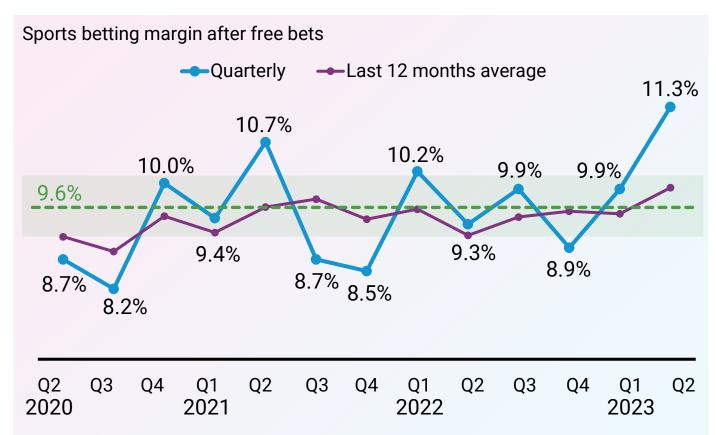
• Despite strong growth in Poker, GWR remained flat



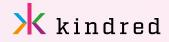


Sports betting margin ahead of long-term average

FAVOURABLE RESULTS AND INCREASED USE OF BETBUILDER HAD A POSITIVE IMPACT



- The sports betting margin for Q2 2023 was 11.3% after free bets vs. 9.3% during the same period last year
- Positively influenced by favourable sports results, increased popularity of the Betbuilder product, changing market mix, lower bonus costs and continued optimisation of trading
- The weighted long-term (since Q3 2020) average sports betting margin after free bets is 9.6%
- While the sports betting margin is volatile between quarters it is a part of our business. Over time we have seen the long-term average margin gradually increasing



Regional update

Q2 2023, YEAR-ON-YEAR

Western Europe

- GWR increased by 51%. Excluding the Netherlands, GWR declined by 2%, adversely impacted by continued regulatory headwinds in Belgium
- Solid growth across the Group's footprint excl. Belgium and sequential daily average GWR growth in Belgium
- UK continued to perform well and reported 8% growth

Nordics

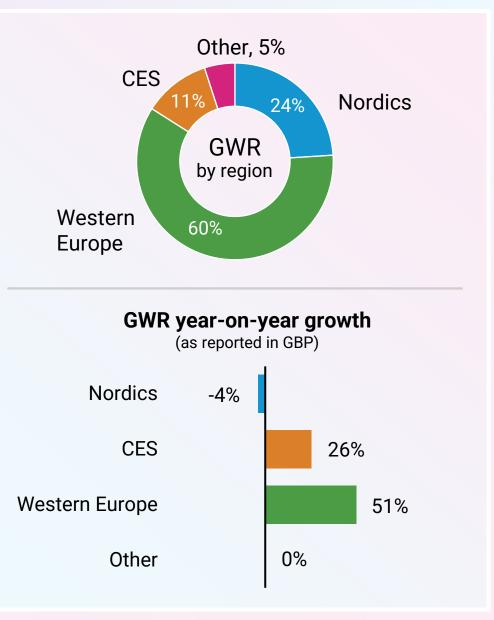
 GWR decreased by 4%. Strong growth in Denmark offset by a continued impact from changes made to our offering for Norwegian customers in Q4 2022

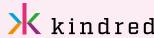
Central, Eastern and Southern Europe (CES)

• GWR increased by 26%, with strong growth in both Romania and Italy

Other

• GWR remained flat as a result of growth in North America, but negative GWR development in Australia





Encouraging signs in North America

- GBP 8.4m in GWR in Q2 2023, 17% y-o-y growth in constant currency
- Continued focus on multiproduct states behind positive trends in both increased activity and increased player value
- Reduced underlying EBITDA loss to GBP -5.1m in Q2 2023 vs. GBP -7.4m during the same period last year
- Proprietary platform launched in New Jersey during the quarter and in Pennsylvania after quarter end

+17% 31% Q2 23 GWR growth y-o-y in North America EBITDA loss in Q2 23

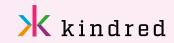
North America operations Q2 2023, GBPm

GWR	8.4
CoS	-7.2
Marketing	-3.5
Admin expenses	-2.8
Underlying EBITDA	-5.1

North America Underlying EBITDA development

GBPm





Platform launch in New Jersey and Pennsylvania – testament to one platform strategy

SIGNIFICANT IMPROVEMENT IN RETENTION AND CONVERSION NUMBERS

- New Jersey saw our proprietary platform go live on 10th May and Pennsylvania on 10th July
- Allows customers to benefit from a more tailored and improved user experience, while enhancing Kindred's control of performance and offering
- Early results are encouraging and already demonstrating improvements to new customer journeys
- Improved registration to new depositor conversion rates and improved rates of new players making multiple deposits
- Bringing us great confidence as we continue our "one platform" strategy

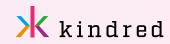
New Jersey platform early successes

KPIs for Kindred proprietary platform New Jersey, 60 days post- vs. 60 days pre-migration



"I really enjoy the new experience"

"It looks and feels great!"



Continued strong performance in the Netherlands

ESTIMATE TO HAVE REACHED THE NO. 1 POSITION

- Continued strong customer activity with number of active customers reaching approx. 218k during Q2 2023
- GWR reached approx. GBP 63.6m and saw a sequential increase of 13% in local currency
- Daily average Gross winnings revenue at 83% of the level achieved in Q3 2021 before trading ceased
- Based on the performance in Q2, Kindred estimate to have reached the No. 1 position in the market
- Ban on untargeted advertising from 1st July. Key deals secured before the deadline ensures continued strong visibility

Daily average GWR development

GBP thousands 699 640 580 366 02 03 04 01 2022 2023

kindred kindred

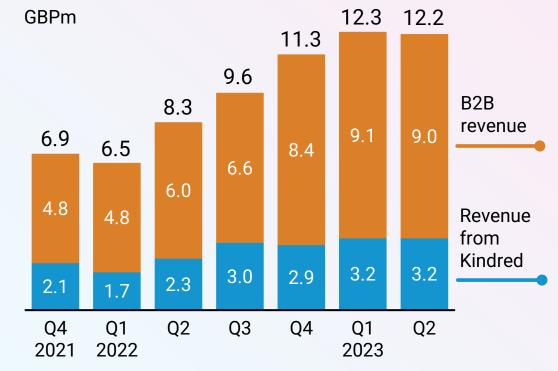
Separate reporting on performance in the Netherlands will discontinue after Q2

Relax continues to show solid growth

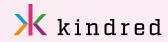
47% REVENUE GROWTH WHILE EBITDA GREW 72%

- Relax Q2 total revenue: GBP 12.2m, a 47% increase from Q2 2022 (adjusted)
- Q2 B2B revenue: GBP 9.0m
- Growth driven by broader distribution and successful game launches
- Q2 gross profit contribution: GBP 10.1m (compared to GBP 6.9m in Q2 2022)
- Underlying EBITDA contribution: GBP 5.0m, representing a 41% margin
- 15 new operator deals, and 160 supplier partner-to-operator deals signed during the quarter
- 3rd exclusive casino game launched during the quarter and plan to keep scaling up exclusive content in the coming quarters

Restated Relax total revenue development*



* Reported B2B revenue for Q4 2022 includes a GBP 2.0 million revenue adjustment that relates to the first three quarters of 2022 (Q1: £0.5m, Q2: £0.8m and Q3: £0.7m). The comparative Q4 2021 restated revenue includes an adjustment of £0.4m. This adjustment has no impact on gross profit



A DETERMINED FOCUS ON SUSTAINABILITY Dedicated focus on our Journey towards Zero

Data from Q2 2023:

Share of GWR from high-risk players: 3.1% Improvement effect after interventions: 86.4%

We know what we need to do to get this number down, but taking more time than we would hope for;

- Shortening the time from detection to intervention through automation
- Continued investment in and collaboration with researchers
- Ensuring control tools are visible, understood and used in the right way
- Improving transparency and knowledge sharing
- Increased effectiveness through scalable tools



T.ondon



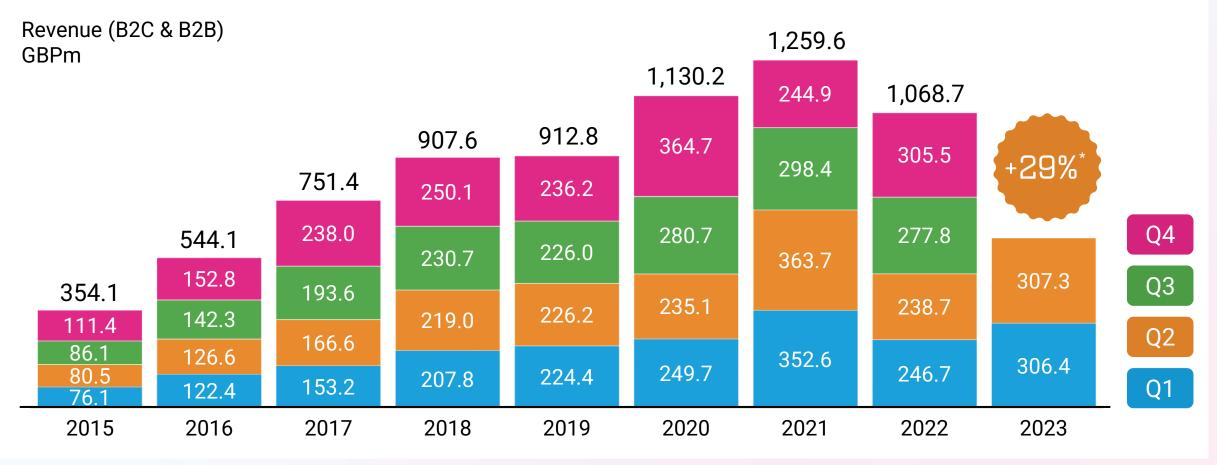
Financials



2023/ 17

Q2 delivered 29% y-o-y revenue growth as core markets continued to show strong growth

EXCL. THE NETHERLANDS, REVENUE INCREASED BY 2% COMPARED TO Q2 2022



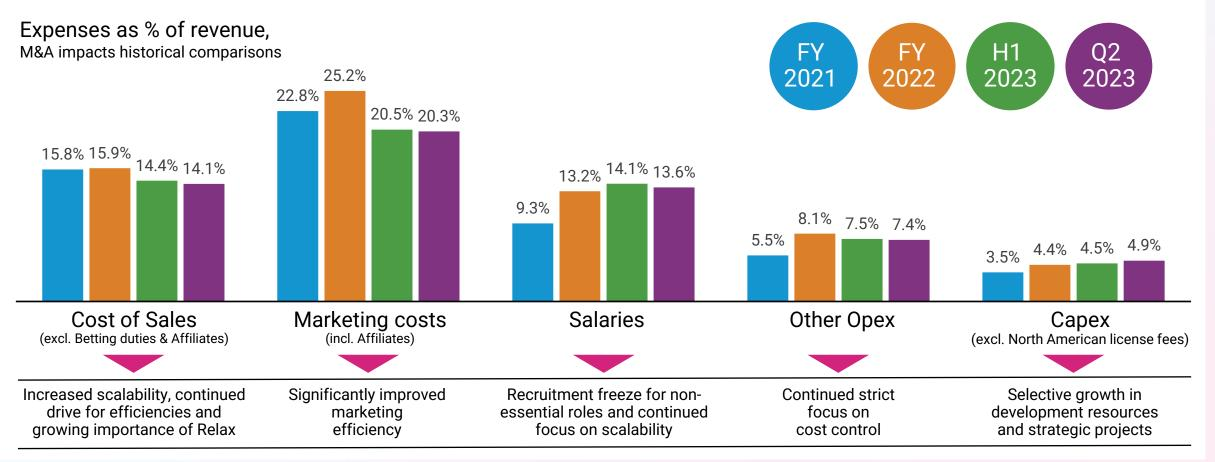
* Q2 year-on-year revenue increase

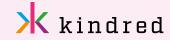
© Kindred Group plc

kindred

Cost optimisation remains in focus to further improve profitability

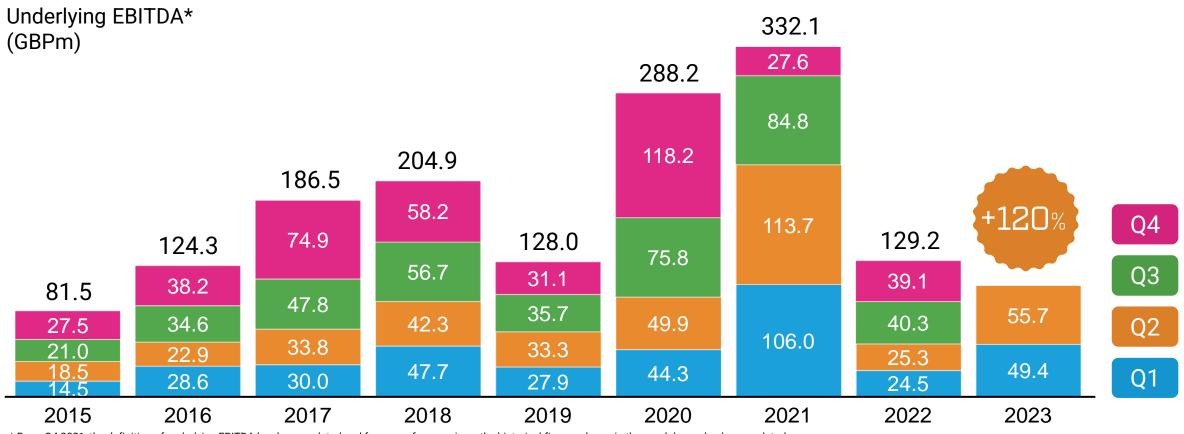
ACTIONS TAKEN AT THE START OF THE YEAR TO OPTIMISE COST BASE PROVING TO BE EFFECTIVE



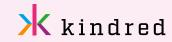


Scalability of operations contributes to increased profitability

EXCL. NORTH AMERICA, UNDERLYING EBITDA REACHED GBP 60.8M, A MARGIN OF 20%



* From Q4 2021, the definition of underlying EBITDA has been updated and for ease of comparison, the historical figures shown in the graph have also been updated

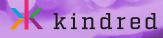


Q2 2023 P&L FX impact vs Q2 2022

Avg. rate	Q2 2022	Q2 2023	Movement
AUD	1.758	1.874	-6.6%
DKK	8.776	8.567	2.4%
EUR	1.180	1.150	2.5%
NOK	11.820	13.407	-13.4%
SEK	12.352	13.186	-6.8%
USD	1.257	1.252	0.4%

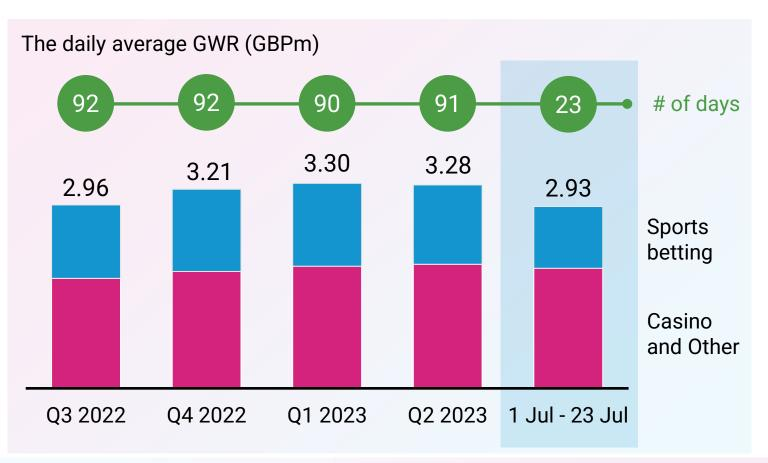
	GBPm
Revenue	2.0
Cost of sales / Opex	0.5
Underlying EBITDA Q2 2023	2.5
FX gain on operating items	5.7
Other items below EBITDA	0.2
Profit after tax impact Q2 2023	8.4

Weighted average movement of FX rates on GWR had a positive impact of less than 1 per cent

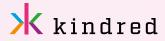


Trading updated impacted by seasonally quiet sports calendar

TRADING UPDATE FOR THE FIRST 23 DAYS OF Q3 2023



- The average daily GWR (B2C only) for the Group up to and including 23 July 2023 was:
 - GBP 2.93m, 1% lower (1% higher in constant currency) than for the full Q3 2022
- Sports betting GWR during the trading update period impacted by
 - Seasonally a quiet sports calendar period
 - Above long-term average sports betting margin (after free bets) of above 11%
- Continued solid development in the Casino and Other product segment



Summary



C Kindred Group plc

Strong confidence in future opportunity - for locally regulated growth and profit generation

Solid growth across Group's footprint and a testament to the scalability of operations

Scalability of operations contributes to increased profitability

Leveraging value from Relax Gaming

Kindred Sportsbook Platform remains set for test market launch end of 2023

Looking forward to a busy sports calendar

Strong revenue growth of 29% with an underlying EBITDA margin of 18%

Remain steadily on track towards 2023 year's underlying EBITDA guidance of at least GBP 200m

Revenue increase of 47% with an underlying EBITDA contribution of GBP 5.0m

Inhouse sportsbook will mitigate risks and drive further scalability

Women's World Cup now taking place and major football leagues kicking off towards the middle of the quarter

kindred

Classified as public

QBA



Classified as public



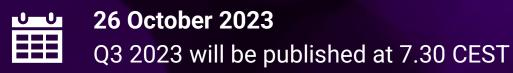
Contact

Investor Relations

Linda Lyth

☐ +46 767 681 337
⊠ ir@kindredgroup.com

Calendar



-00-	7 February 2024
	Q4 2023 will be published at 7.30 CET



kindred THANK YOU